



INVENTR®NICS

#### **Features**

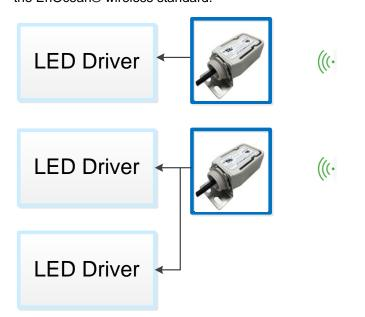
- Controls 0-10V Dimming Input of One or More Inventronics LED Drivers
- Compatible with EnOcean® Wireless Devices Including Rocker-Pad Switches, Daylight and Occupancy Sensors
- Uses Driver Dim-to-Off Capability to Eliminate AC Switch or Relay
- Simple 3-Wire Connection to an Inventronics Driver Includes Power
- Low Standby Power ≤ 0.5 W
- Programmed Using a PC & the EnOcean Navigan Wireless Commissioner
- Convenient Mounting Options: Outside a Junction Box or Luminaire Secured by a Single Nut, or Inside a Luminaire Secured by a Bracket
- Waterproof (IP66) and UL Dry / Damp Location
- Flame Class: 5VA





## **Description**

The CTL-ENOC-XX is a self-contained, programmable wireless dimming controller that enables one or more Inventronics LED drivers to be controlled by wall switches, dimmers, occupancy and daylight sensors that use the EnOcean® wireless standard.





Rev. G

Wireless 0-10V Dimming Controller for EnOcean Networks

# **Models and Accessories**

P/N	Description	Notes	
CTL-ENOC-NA <sup>(1)</sup>	Wireless commissioning tool for North America	902 Mhz	
CTL-ENOC-EU <sup>(2)</sup>	Wireless commissioning tool for Europe	868 Mhz	
-	Hold-Down Bracket for Flush Mounting	Not needed for through-hole mounting	
NWC-300U	PC Dongle for Programming - NA	-	
NWC-300	PC Dongle for Programming - EU	-	

Notes: (1) Certificates have got UL, FCC.

(2) Certificates have got CE, CB and TUV.

**Input Specifications** 

Parameter	Parameter Min. Typ. Max.		Notes	
Vaux Voltage	11.3 V	12 V	13.2 V	Support the maximum output current of LED driver to 100%lo
laux (Vaux Current)	-	34 mA	40 mA	

**General Specifications** 

Parameter	Min. Typ.		Max.	Notes
Dimensions Inches (L × W × H) Millimeters (L × W × H)	1.81 × 1.26 × 0.87 62 × 33 × 22			Without the bracket
Net Weight	'eight - 60 g -		-	With the bracket and nut

Note: All specifications are typical at 25°C unless stated otherwise.

**Environmental Specifications** 

Parameter	Min.	Тур.	Max.	Notes	
Operating Temperature -20 °		-	+70 °C		
Storage Temperature	-20 °C	-	+85 °C	Humidity: 5% RH to 100% RH	



Rev. G

Wireless 0-10V Dimming Controller for EnOcean Networks

# **Dimming Specifications**

Parameter	Min.	Тур.	Max.	Notes	
Dim I Voltago	0V	-	10V	Vaux>12.1V	
Dim+ Voltage	0V	-	(Vaux-2.1)V	9.5V≤Vaux≤12.1V	
Dim+ Sink Current 0mA - 20mA When dimming o		When dimming off, Dim+≤0.3V			

Note: All specifications are typical at 25°C unless stated otherwise.

## Safety & EMC Compliance

Safety Category	Standard		
UL/CUL(CTL-ENOC-NA)	UL8750,CAN/CSA-C22.2 No. 250.13		
CE(CTL-ENOC-EU)	EN 61347-2-11, EN 61347-1, EN 62479, ETSI EN 300 220-1 V2.4.1, ETSI EN 300 220-2 V2.4.1, ETSI EN 301 489-1 V1.9.2, ETSI EN 301 489-3 V1.6.1		
EMI Standards	Notes		
EN 55022 <sup>(1)</sup>	Conducted emission Test & Radiated emission Test		
	ANSI C63.4 Class B		
FCC Part 15 <sup>(1)</sup>	This device complies with Part 15 of the FCC Rules. Operation is subject to the following two conditions: [1] this device may not cause harmful interference, and [2] this device must accept any interference received, including interference that may cause undesired operation.		
EMS Standards	Notes		
EN 61000-4-2	Electrostatic Discharge (ESD): 8 kV air discharge, 4 kV contact discharge		
EN 61000-4-3	Radio-Frequency Electromagnetic Field Susceptibility Test-RS		

**Note:** (1) The CTL-ENOC-XX is considered as a component that will be operated in combination with final equipment. since EMI performance will be affected by the complete installation, the final equipment manufacturers must requalify EMI Directive on the complete installation again.

### **Interface to LED Driver**

Wire Color	Name	Description	
BLACK/WHITE	Vaux_in	Input from driver's 12V auxiliary power	
PURPLE	Vdim_out	The dimming signal to control the driver	
GRAY	Return	Return for auxiliary power and dimming signal	



**INVENTRONICS** 

### **Operation Notes**

- Reset Operation. Connect Vaux (Positive) and Return (Negative) to 15.5V for 10 second will clear all settings in the CTL-ENOC-XX, including the password.
- More operation details please click here see the <u>User's Guide</u>.

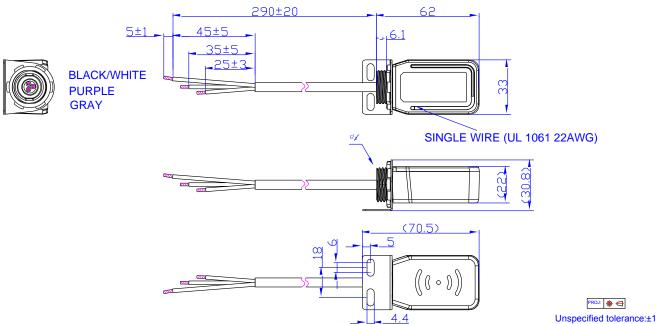
### **Compatible Drivers and Devices**

- Compatible driver list see the link below: http://www.inventronics-co.com/download.aspx?c\_kind=3&c\_kind2=202&c\_kind3=&c\_kind4=&pageIndex=2
- Compatible switches & sensors are available from several companies as listed at: https://www.enocean-alliance.org/en/products/
- For OEMs, a few white-label switches & sensors are also available: https://www.enocean.com/en/products/

#### **Mechanical Outline**

CTL-ENOC-NA

### DIMMING WIRE (UL 21996 3\*22AWG Ø5.0)

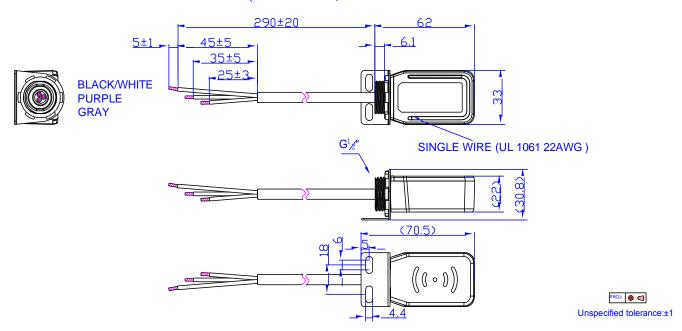


Rev. G

Wireless 0-10V Dimming Controller for EnOcean Networks

### CTL-ENOC-EU

### DIMMING WIRE(VDE 3\*0.5mm<sup>2</sup> Ø6.3)



# **RoHS Compliance**

Our products comply with the European Directive 2011/65/EC, calling for the elimination of lead and other hazardous substances from electronic products.

Rev. G

Wireless 0-10V Dimming Controller for EnOcean Networks

## **Revision History**

Change		Description of Change					
Date	Rev.	Item	From	То			
2015-12-25	Α	Datasheet Release	/	/			
	Models and Accessories - EMI-FILTER-01	/	Deleted				
		Dim+ Sourcing Current	/	Deleted			
		Note of EMI Standard	/	Added			
2016-05-12	В	Compatible Driver List - ESD- 096S/150S/240S/320SxxxDT	/	Added			
		Notes of Compatible Driver List - Driver Series - LUD-040S/060SxxxDSF	/	Deleted			
		Notes of Compatible Driver List	/	Updated			
		Mechanical Outline	/	Updated			
2016-07-21	С	Operation Guide	/	Updated			
		Models and Accessories - CTL-ENOC-EU	/	Added			
	7-02-05 D	Models and Accessories - NWC-300	/	Added			
2017 02 05		7 02 05 D	Safety & EMC Compliance	/	Updated		
2017-02-05		Operation Guide - Reset Voltage	15V	15.5V			
		Mechanical Outline	/	Updated			
		Dimming Specifications - Note of Dim+ Voltage	Vaux≥11.5V	Vaux>11.5V			
2017 04 27	Е	Features - Flame Class	/	Added			
2017-04-27	_	Dimming Specifications - Dim+ Voltage	/	Updated			
2017 07 20	F	Features - IP Rating	/	Added			
2017-07-28	F	Mechanical Outline	/	Updated			
2017-08-15	G	Mechanical Outline - CTL-ENOC-NA	/	Updated			