Sensor-switched outdoor light - Professional Line

L 400 S

black EAN 4007841 611019 Article number 611019





Max. 60 W

















max. 60 W E27

240°

max. 12

IP44

2 - 2000

10 sec - 15 mir

energy savi

warranty CE teinel-professional.de/garantie

ENEC 10

Function description

Simply classic, simply classy. Outdoor SensorLight L 400, ideal for building walls and entrance areas, for E 27 lamps, 240° angle of coverage, max. reach 12 m, basic light-level function, hand-blown crystal glass shade with decorative bubble effect.

Technical specifications

Dimensions (L x W x H)	250 x 215 x 336 mm
Mains power supply	220 – 240 V / 50 – 60 Hz
Sensor Technology	passive infrared
Output	60 W
Power consumption	0,8 W
Interconnection	No
Slave modeselectable	No
With lamp	No
Lamp	All-purpose lamp
Base	E27
With motion detector	Yes
Detection angle	240 °
Angle of aperture	180 °
Capability of masking out individual segments	Yes
Electronic scalability	No
Mechanical scalability	No
Reach, radial	$r = 3 \text{ m } (19 \text{ m}^2)$
Reach, tangential	r = 12 m (302 m ²)
Continuous light	selectable, 4h

000 lx 15 Min.
15 Min.
40 °C
С
transparent
rs
tiometers
ds
341611019

Sensor-switched outdoor light - Professional Line

L 400 S

EAN 4007841 611019 Article number 611019

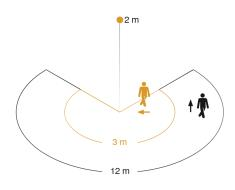


Accessories

EAN 4007841 630317

Corner wall mount 03

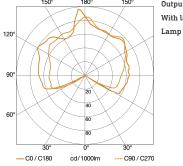
Detection Zone



Mögliche Montagehöhe: 1,80 m – 6,00 m

Orange: radial Schwarz: tangential

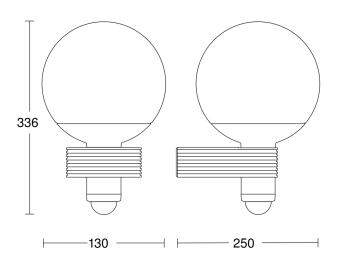
Light Distribution Curve



Output With lamp

60 W Νo All-purpose lamp

Dimension Drawing



Slave/wireless master interconnection circuit diagram

