
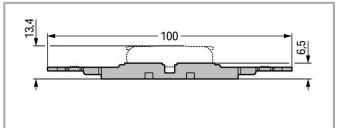
Mounting carrier with strain relief; 2-way; for inline splicing connector with

lever; for screw mounting; gray

www.wago.com/221-2502








 $\label{thm:continuity} \textbf{Subject to changes. Please also observe the further product documentation!}$

Phone: +49571 887-0 | Fax: +49571 887-169 Email: info.de@wago.com | Web: www.wago.com Do you have any questions about our products? We are always happy to take your call at +49 (571) 887-44222.

www.wago.com/221-2502





Data

Physical data

Width	20.8 mm / 0.819 inch
Height from the surface	6.5 mm / 0.256 inch
Depth	100 mm / 3.937 inch

Material data

Color	gray
Weight	4 g

Commercial data

Packaging type	box
Country of origin	CN
GTIN	4055144066753
Customs tariff number	39269097900

Optional accessories

Marking accessories

Item no.: 210-334

Subject to changes. Please also observe the further product documentation!

WAGO Kontakttechnik GmbH & Co. KG

Hansastr. 27 32423 Minden

Phone: +49571 887-0 | Fax: +49571 887-169 Email: info.de@wago.com | Web: www.wago.com Do you have any questions about our products?

We are always happy to take your call at +49 (571) 887-44222.

www.wago.com/221-2502



	Marking strips; as a DIN A4 sheet; Strip width 5 mm; Strip length 182 mm; plain; Self-adhesive; white		www.wago.com/210-334		
Mounting					
-	Item no.: 209-119 Fixing screw; for 209-120 mounting carrier		www.wago.	www.wago.com/209-119	
	Item no.: 209-120 Mounting foot; can be snapped on terminal blocks with snap-in mounting foot; for mounting on relay-modules; 6.4 mm wide; gray		www.wago.com/209-120		
∞	Item no.: 209-123 Mounting foot with screw; can be screwed on terminal blocks with fixing flange	23 vith screw; can be screwed on terminal blocks with fixing flange; 6.4 mm wide; gray		www.wago.com/209-123	
Download Documen					
Additional I					
Technical e	explanations 201	9 Apr 3	pdf 2.2 MB	Download	
CAD/CAE	:-Data				
CAD data					
2D/3D Mod	dels 221-2502		URL	Download	
CAE data					
ZUKEN Por	tal 221-2502		URL	Download	
Environm	ental Product Compliance				
Compliance					
	ntal Product Compliance 221-2502 arrier with strain relief; 2-way; for inline splicing connector with lever; for		URL	Download	
viouriting C	arrier with strain relief, 2-way, for triffice spricing confrience with level, for				

Installation Notes

screw mounting; gray

Installation

Subject to changes. Please also observe the further product documentation!

WAGO Kontakttechnik GmbH & Co. KG Hansastr. 27

32423 Minden

Phone: +49571 887-0 | Fax: +49571 887-169 Email: info.de@wago.com | Web: www.wago.com Do you have any questions about our products? We are always happy to take your call at +49 (571) 887-44222.

www.wago.com/221-2502





Place the inline splicing connector on the carrier in front of the mounting position.



Push the connector to the center position until it snaps into place.




Mounting carrier without strain relief – snapped onto DIN-rail



Various combinations of 1- to 5-connector mounting carriers are possible via side-by-side latching mechanism.

Strain relief



3-pole mounting carrier with strain relief

 $\label{lem:condition} \textbf{Subject to changes. Please also observe the further product documentation!}$

Phone: +49571 887-0 | Fax: +49571 887-169 Email: info.de@wago.com | Web: www.wago.com Do you have any questions about our products? We are always happy to take your call at +49 (571) 887-44222.