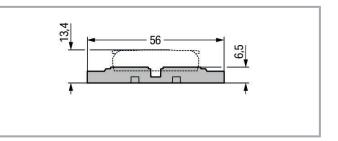
# Data sheet | Item number: 221-2523 NEW

www.wago.com/221-2523

Mounting carrier; 3-way; for inline splicing connector with lever; for screw mounting; gray

N/AGO






Subject to changes. Please also observe the further product documentation!

WAGO Kontakttechnik GmbH & Co. KG Hansastr. 27 32423 Minden Phone: +49571 887-0 | Fax: +49571 887-169 Email: info.de@wago.com | Web: www.wago.com

www.wago.com/221-2523





## Data Physical data

Width	29.8 mm / 1.173 inch
Height from the surface	6.5 mm / 0.256 inch
Depth	56 mm / 2.205 inch

### Material data

Color	gray
Weight	4.4 g

#### Commercial data

Packaging type	box
Country of origin	CN
GTIN	4055144066807
Customs tariff number	39269097900

## **Optional accessories**

Marking accessories

Item no.: 210-334

Subject to changes. Please also observe the further product documentation!

WAGO Kontakttechnik GmbH & Co. KG Hansastr. 27 32423 Minden Phone: +49571 887-0 | Fax: +49571 887-169 Email: info.de@wago.com | Web: www.wago.com

# Data sheet | Item number: 221-2523 NEW

www.wago.com/221-2523



 Marking strips; as a DIN A4 sheet; Strip width 5 mm; Strip length 182 mm; plain; Self-adhesive; white
 www.wago.com/210-334

 Mounting
 Item no.: 209-119

 Fixing screw; for 209-120 mounting carrier
 www.wago.com/209-119

 Item no.: 209-120
 www.wago.com/209-119

 Mounting foot; can be snapped on terminal blocks with snap-in mounting foot; for mounting on relay-modules; 6.4 mm wide; gray
 www.wago.com/209-120

 Item no.: 209-123
 www.wago.com/209-123

 Mounting foot with screw; can be screwed on terminal blocks with fixing flange; 6.4 mm wide; gray
 www.wago.com/209-123

## Downloads

#### Documentation

Additional Information			
Technical explanations	2019 Apr 3	pdf 2.2 MB	Download
CAD/CAE-Data			
CAD data			
2D/3D Models 221-2523		URL	Download
CAE data			
ZUKEN Portal 221-2523		URL	Download
Environmental Product Compliance			
Compliance Search			
Environmental Product Compliance 221-2523		URL	Download
Mounting carrier; 3-way; for inline splicing connector with lever; for screw mounting gray	g;		

#### Installation Notes

Installation

Subject to changes. Please also observe the further product documentation!

WAGO Kontakttechnik GmbH & Co. KG Hansastr. 27 32423 Minden Phone: +49571 887-0 | Fax: +49571 887-169 Email: info.de@wago.com | Web: www.wago.com

# Data sheet | Item number: 221-2523 NEW www.wago.com/221-2523





Place the inline splicing connector on the carrier in front of the mounting position.



Push the connector to the center position until it snaps into place.




Mounting carrier without strain relief – snapped onto DIN-rail



Various combinations of 1- to 5-connector mounting carriers are possible via side-byside latching mechanism.

#### Strain relief



3-pole mounting carrier with strain relief

Subject to changes. Please also observe the further product documentation!

WAGO Kontakttechnik GmbH & Co. KG Hansastr. 27 32423 Minden Phone: +49571 887-0 | Fax: +49571 887-169 Email: info.de@wago.com | Web: www.wago.com