Sensor-switched LED indoor light

# RS PRO P2 S

Neutral white EAN 4007841 056070 Article number 056070







Control gear no exchangeable

## **Function description**

Circular classic. Perfect shape. Perfect efficiency. The perfect switched indoor light . The RS PRO P2 S integrates harmoniously into corridors, hallways and stairwells. It combines timeless design and extremely easy installation with pioneering technology and unbeatable efficiency. As many as ten lights can be interconnected by cable. Output: 15,4 W with 1731 lm, 4000 K.

#### **Technical specifications**

320 x 110 mm
220 – 240 V / 50 – 60 Hz
High frequency
15,4 W
Yes
1731 lm
112 lm/W
4000 K
80-89
Yes, STEINEL LED system
LED cannot be replaced
50000 h
L80B10
without
Passive Thermo Control
Yes
360 °

Electronic scalability	Yes
Mechanical scalability	No
Twilight setting	2 – 2000 lx
Time setting	5 s – 15 Min.
Basic light level function	Yes
Basic light level function time	10/30 min, all night
Soft light start	Yes
Impact resistance	IK03
IP-rating	IP54
Protection class	II
Ambient temperature	-10 - 40 °C
Housing material	Plastic
Cover material	Plastic, opal
Manufacturer's Warranty	5 years
Version	Neutral white
PU1, EAN	4007841056070

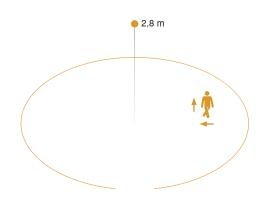
# Sensor-switched LED indoor light

RS PRO P2 S Neutral white EAN 4007841 056070

EAN 4007841 056070 Article number 056070

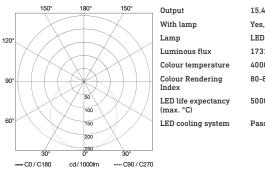


# **Detection Zone**



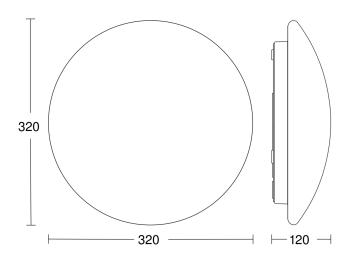
Mögliche Montagehöhe: 2,00 m – 4,00 m Orange: radial und tangential

# **Light Distribution Curve**

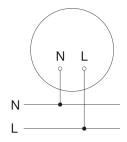


15,4 W
Yes, STEINEL LED system
LED cannot be replaced
1731 lm
4000 K
80-89
50000 h
Passive Thermo Control

#### **Dimension Drawing**



#### Slave/wireless master interconnection circuit diagram



Sensor-switched LED indoor light

RS PRO P2 S Neutral white EAN 4007841 056070 Article number 056070



#### Master/master interconnection circuit diagram

