
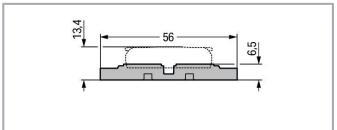
Mounting carrier; 5-way; for inline splicing connector with lever; for screw

mounting; gray

www.wago.com/221-2525








 $\label{thm:condition} \textbf{Subject to changes. Please also observe the further product documentation!}$ 

www.wago.com/221-2525





#### Data

### Physical data

Width	47.8 mm / 1.882 inch
Height from the surface	6.5 mm / 0.256 inch
Depth	56 mm / 2.205 inch

### Material data

Color	gray
Weight	7.2 g

### Commercial data

Packaging type	box
Country of origin	CN
GTIN	4055144066586
Customs tariff number	39269097900

### Optional accessories

Mounting

Item no.: 209-119

 $\label{thm:continuity} \textbf{Subject to changes. Please also observe the further product documentation!}$ 

WAGO Kontakttechnik GmbH & Co. KG

Hansastr. 27 32423 Minden

Phone: +49571 887-0 | Fax: +49571 887-169 Email: info.de@wago.com | Web: www.wago.com Do you have any questions about our products?

We are always happy to take your call at +49 (571) 887-44222.

www.wago.com/221-2525



	Fixing screw; for 209-120 mounting carrier		www.wago.com/209-119		
	Item no.: 209-120				
<b>⇒</b>	Mounting foot; can be snapped on terminal blocks with snap-in mounting foot; for mounting on relay-modules; 6.4 mm wide; gray		www.wago.com/209-120		
-	Item no.: 209-123		www.wago.com/209-123		
Mounting foot with screw; can be screwed on terminal blocks with fixing flange; 6.4 mm wide; gray		www.wago.com/203-120			
Marking ac	ccessories				
	Item no.: 210-334				
	Marking strips; as a DIN A4 sheet; Strip width 5 mm; Strip le	ps; as a DIN A4 sheet; Strip width 5 mm; Strip length 182 mm; plain; Self-adhesive; white		www.wago.com/210-334	
Downloa	nds				
Docume					
Additional	Information				
Technical explanations		2019 Apr 3	pdf	Download	
			2.2 MB		
CAD/CAI	E-Data				
CAD data					
2D/3D Mo	dels 221-2525		URL	Download	
CAE data					
ZUKEN Po	ortal 221-2525		URL	Download	
Environn	nental Product Compliance				
	e Search				

#### **Installation Notes**

Installation

gray

Subject to changes. Please also observe the further product documentation!

Mounting carrier; 5-way; for inline splicing connector with lever; for screw mounting;

WAGO Kontakttechnik GmbH & Co. KG Hansastr. 27

32423 Minden

Phone: +49571 887-0 | Fax: +49571 887-169 Email: info.de@wago.com | Web: www.wago.com

**Environmental Product Compliance 221-2525** 

Do you have any questions about our products? We are always happy to take your call at +49 (571) 887-44222.

URL

Download

www.wago.com/221-2525





Place the inline splicing connector on the carrier in front of the mounting position.



Push the connector to the center position until it snaps into place.




Mounting carrier without strain relief – snapped onto DIN-rail



Various combinations of 1- to 5-connector mounting carriers are possible via side-by-side latching mechanism.

#### Strain relief



3-pole mounting carrier with strain relief

 $\label{lem:condition} \textbf{Subject to changes. Please also observe the further product documentation!}$ 

WAGO Kontakttechnik GmbH & Co. KG Hansastr. 27 32423 Minden

Phone: +49571 887-0 | Fax: +49571 887-169 Email: info.de@wago.com | Web: www.wago.com Do you have any questions about our products? We are always happy to take your call at +49 (571) 887-44222.