
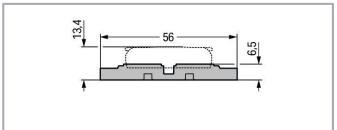
Mounting carrier; 2-way; for inline splicing connector with lever; for screw

mounting; gray

www.wago.com/221-2522








 $\label{thm:condition} \textbf{Subject to changes. Please also observe the further product documentation!}$

www.wago.com/221-2522





Data

Physical data

Width	20.8 mm / 0.819 inch
Height from the surface	6.5 mm / 0.256 inch
Depth	56 mm / 2.205 inch

Material data

Color	gray
Weight	3 g

Commercial data

Packaging type	box
Country of origin	CN
GTIN	4055144066791
Customs tariff number	39269097900

Optional accessories

Marking accessories

Item no.: 210-334

Subject to changes. Please also observe the further product documentation!

WAGO Kontakttechnik GmbH & Co. KG

Hansastr. 27 32423 Minden

Phone: +49571 887-0 | Fax: +49571 887-169 Email: info.de@wago.com | Web: www.wago.com Do you have any questions about our products?

We are always happy to take your call at +49 (571) 887-44222.

www.wago.com/221-2522



	Marking strips; as a DIN A4 sheet; Strip width 5 mm; Strip length 182 mm; plain; Self-adhesive; white		www.wago.com/210-334	
Mounting				
	Item no.: 209-119 Fixing screw; for 209-120 mounting carrier		www.wago.com/209-119	
	Item no.: 209-120 Mounting foot; can be snapped on terminal blocks with snap-in mounting foot; for mounting on relaymodules; 6.4 mm wide; gray		www.wago.com/209-120	
æ	Item no.: 209-123 Mounting foot with screw; can be screwed on terminal blocks with fixing flange; 6.4 mm wide; gray		www.wago.com/209-123	
Downloa				
Documer				
	Information explanations	2019 Apr 3	pdf 2.2 MB	Download
CAD/CA	E-Data			
CAD data				
	dels 221-2522		URL	Download
CAE data				
ZUKEN Po	rtal 221-2522		URL	Download
Environs	aontal Draduat Camplianas			
	nental Product Compliance			
Complianc	e Search			
Environme	ental Product Compliance 221-2522		URL	Download
Mounting	carrier; 2-way; for inline splicing connector with lever; for screw mounting	;		

Installation Notes

Installation

gray

Subject to changes. Please also observe the further product documentation!

WAGO Kontakttechnik GmbH & Co. KG Hansastr. 27

32423 Minden

Phone: +49571 887-0 | Fax: +49571 887-169 Email: info.de@wago.com | Web: www.wago.com Do you have any questions about our products? We are always happy to take your call at +49 (571) 887-44222.

www.wago.com/221-2522





Place the inline splicing connector on the carrier in front of the mounting position.



Push the connector to the center position until it snaps into place.




Mounting carrier without strain relief – snapped onto DIN-rail



Various combinations of 1- to 5-connector mounting carriers are possible via side-by-side latching mechanism.

Strain relief



3-pole mounting carrier with strain relief

 $\label{thm:condition} \textbf{Subject to changes. Please also observe the further product documentation!}$

Phone: +49571 887-0 | Fax: +49571 887-169 Email: info.de@wago.com | Web: www.wago.com Do you have any questions about our products? We are always happy to take your call at +49 (571) 887-44222.