PRODUCT DATASHEET DL IP44 DN 165 13W 830 WT

DOWNLIGHT IP44 | Downlights with IP44 grade



Areas of application

- Direct replacement for luminaires with fluorescent lamps
- General illumination
- Public areas
- Stairways
- Corridors
- Shops
- Bathrooms

Product benefits

- High luminous efficacy
- Very homogenous light
- Simple installation thanks to integrated driver

Product features

Type of protection: IP44Luminous efficacy: 100 lm/W



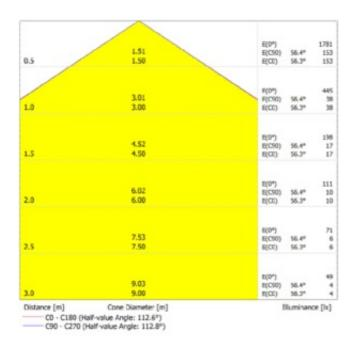
TECHNICAL DATA

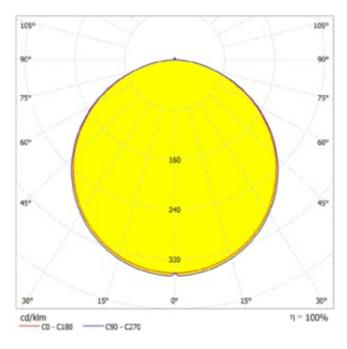
Electrical data

Nominal wattage	13.00 W	
Nominal voltage	220240 V	
Mains frequency	5060 Hz	
Nominal current	100.000 mA	
Inrush current	2.9 A	
Inrush current time T _{h50}	250 μs	
Max. no. of lum. on circuit break. B16 A	112	
Max. no. of lum. on circuit break. C10 A	60	
Max. no. of lum. on circuit break. C16 A	96	
Power factor λ	0.50	
Total harmonic distortion	< 90 %	
Protection class	II .	
Operating mode	Integrated LED driver	

Photometrical data

Luminous flux	1300 lm	
Luminous efficacy	100 lm/W	
Color temperature	3000 K	
Light color (designation)	Warm White	
Color rendering index Ra	> 80	
Standard deviation of color matching	< 6 sdcm	
Low flicker	Yes	
Photobiological safety group acc. to EN62778	RG0	
Photobiological safety group acc. to EN62471	RGO	
Beam angle	100°	

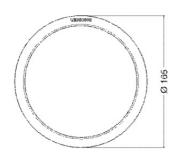


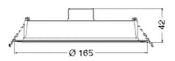


LDC typ cone LDC typ polar

Dimensions & Weight

Diameter	165.00 mm
Height	42.00 mm
Product weight	140.00 g





Materials & Colors

Product color	White	
Housing color	White	
Body material	Polycarbonate (PC)	
Cover material	Polycarbonate (PC)	
Light emitting surface material	Polycarbonate (PC)	
Glow Wire Test according to IEC 60695-2-12	650 °C	
Mercury content	0.0 mg	

Application & Mounting

Ambient temperature range	-20+40 °C	
Temperature range at storage	-20+80 °C	
Type of connection	Cable, 2-pole	
Type of protection	IP44	
Protection class IK (shock resistance)	IK03	
Dimmable	No	
Mounting type	Recessed	
Mounting location	Ceiling	
Application environment	Indoor	
Mounting diameter	165 mm	
Mounting depth	40 mm	
Adjustable	No	
LED module replaceable	Not replaceable	
With light source	Yes	

Lifespan

Lifespan L70/B50 at 25 °C	20000 h
Lifespan L80/B10 at 25 °C	18000 h
Lifespan L90/B10 at 25 °C	15000 h
Number of switching cycles	100000

Control gear

Output current	95 mA
ECG - Output ripple current	< 5 %

Certificates & Standards

Standards	CE / EMC / ROHS 2.0 / REACH
Luminaire with limited surface temperature, "D sign"	No
Ball shot safe	No

EQUIPMENT / ACCESSORIES

- Surface mounting frames available as accessories

DOWNLOAD DATA

	DOWNLOAD DATA
PDF	User instruction
PDF	Addon Technical Information
	IES file (IES)
	LDT file (Eulumdat)
	R3D file (Relux 3D Model)
	M3D file (3D Model)
	UGR file (UGR table)
PDF	Packaging insert

LOGISTICAL DATA

Product code	Packaging unit (Pieces/Unit)	Dimensions (length x width x height)	Gross weight	Volume
4058075703049	Folding box 1	170 mm x 51 mm x 170 mm	184.00 g	1.47 dm³
4058075703056	Shipping box 10	350 mm x 269 mm x 186 mm	2113.00 g	17.51 dm³

The mentioned product code describes the smallest quantity unit which can be ordered. One shipping unit can contain one or more single products. When placing an order, for the quantity please enter single or multiples of a shipping unit.

DISCLAIMER

Subject to change without notice. Errors and omission excepted. Always make sure to use the most recent release.