Sensor-switched outdoor light - Professional Line

L 400 S

EAN 4007841 611118 Article number 611118





















5 years





max. 60 W E27

ENEC 10

Function description

Simply classic, simply classy. Outdoor SensorLight L 400, ideal for building walls and entrance areas, for E 27 lamps, 240° angle of coverage, max. reach 12 m, basic light-level function, hand-blown crystal glass shade with decorative bubble effect.

Technical specifications

250 x 215 x 336 mm
220 – 240 V / 50 – 60 Hz
passive infrared
60 W
0,8 W
No
No
No
All-purpose lamp
E27
Yes
240 °
180 °
Yes
No
No
$r = 3 \text{ m } (19 \text{ m}^2)$
r = 12 m (302 m ²)
selectable, 4h

Photo-cell controller	Yes
Twilight setting	2 – 2000 lx
Time setting	5 s - 15 Min.
Basic light level function	Yes
Soft light start	Yes
Impact resistance	IK03
IP-rating	IP44
Protection class	II
Ambient temperature	-20 – 40 °C
Housing material	Plastic
Cover material	Glass transparent
Manufacturer's Warranty	5 years
Settings via	Potentiometers
With remote control	No
Installation site	wall
Cover material	shrouds
Version	white
PU1, EAN	4007841611118

Sensor-switched outdoor light - Professional Line

L 400 S

EAN 4007841 611118 Article number 611118

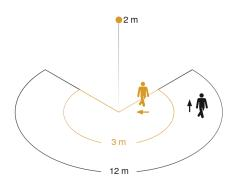


Accessories

EAN 4007841 630416

Corner wall mount 03

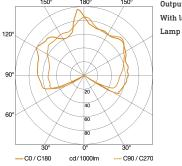
Detection Zone



Mögliche Montagehöhe: 1,80 m – 6,00 m

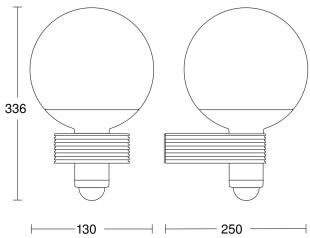
Orange: radial Schwarz: tangential

Light Distribution Curve



Output With lamp

60 W Νo All-purpose lamp **Dimension Drawing**



Slave/wireless master interconnection circuit diagram

