Sensor-switched LED indoor light - Professional Line

RS PRO P3 EM

Emergency light - warm white EAN 4007841 058609 Article number 058609









Function description

Circular classic. Perfect shape. Perfect efficiency. The perfect switched indoor light. The emergency-light version of the RS PRO P3 S integrates harmoniously into corridors, hallways and stairwells. It combines timeless design and extremely easy installation with pioneering technology and unbeatable efficiency. As many as ten lights can be interconnected by cable. Output: 18,4 W with 2072 lm, 3000 K.

Technical specifications

Dimensions (Ø x H)	400 x 142 mm
Mains power supply	220 – 240 V / 50 – 60 Hz
Sensor Technology	High frequency
Output	18,4 W
Interconnection	Yes
Lichtstrom Gesamtprodukt	2072 lm
Luminous flux, emergency light	38 lm
Gesamtprodukt Effizienz	113 lm/W
Colour temperature	3000 K
Colour Rendering Index	80-89
With lamp	Yes, STEINEL LED system
Lamp	LED cannot be replaced
LED life expectancy (max. °C)	50000 h
Drop in luminous flux in accordance with LM80	L80B10
Base	without
LED cooling system	Passive Thermo Control
With motion detector	Yes

Detection angle	360 °
Electronic scalability	Yes
Mechanical scalability	No
Twilight setting	2 – 2000 lx
Time setting	5 s - 15 Min.
Basic light level function	Yes
Basic light level function time	10/30 min, all night
Soft light start	Yes
Impact resistance	IK03
IP-rating	IP54
Protection class	II
Ambient temperature	-10 – 30 °C
Housing material	Plastic
Cover material	Plastic, opal
Manufacturer's Warranty	5 years
Version	Emergency light - warm white
PU1, EAN	4007841058609

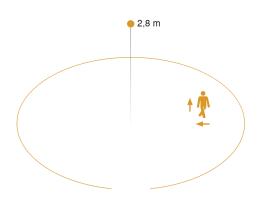
Sensor-switched LED indoor light - Professional Line

RS PRO P3 EM

Emergency light - warm white EAN 4007841 058609 Article number 058609



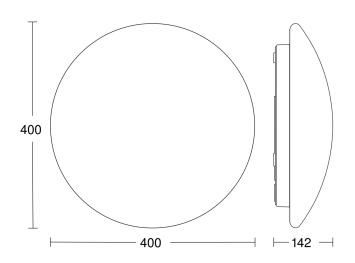
Detection Zone



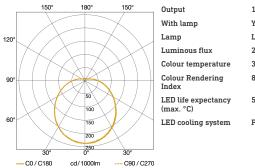
Mögliche Montagehöhe: 2,00 m - 4,00 m

Orange: radial und tangential

Dimension Drawing



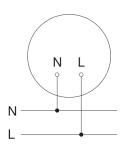
Light Distribution Curve



18.4 W
Yes, STEINEL LED system
LED cannot be replaced
2072 lm
3000 K
80-89
50000 h

Passive Thermo Control

Slave/wireless master interconnection circuit diagram



Sensor-switched LED indoor light - Professional Line

RS PRO P3 EM

Emergency light - warm white EAN 4007841 058609 Article number 058609



Master/master interconnection circuit diagram

