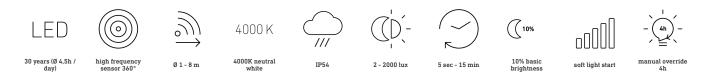
Sensor-switched LED indoor light - Professional Line

RS PRO P1 S

V3 Neutral white EAN 4007841 056032 Article number 056032







Function description

Circular classic. Perfect shape. Perfect efficiency. The perfect switched indoor light . The RS PRO P1 S integrates harmoniously into corridors, hallways and stairwells. It combines timeless design and extremely easy installation with pioneering technology and unbeatable efficiency. As many as ten lights can be interconnected by cable. Output: 9,4 W with 980 lm, 4000 K.

Technical specifications

280 x 110 mm
220 – 240 V / 50 – 60 Hz
High frequency
9,4 W
Yes
980 lm
104 lm/W
4000 K
80-89
Yes, STEINEL LED system
LED cannot be replaced
50000 h
L80B10
without
Passive Thermo Control
Yes
360 °

Yes
No
selectable, 4h
2 – 2000 lx
5 s – 15 Min.
Yes
10/30 min, all night
Yes
IK03
IP54
11
-10 - 40 °C
Plastic
Plastic, opal
5 years
Neutral white
4007841056032

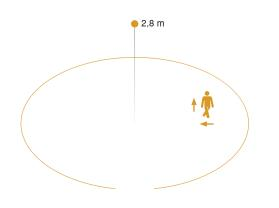
Sensor-switched LED indoor light - Professional Line

RS PRO P1 S

V3 Neutral white EAN 4007841 056032 Article number 056032

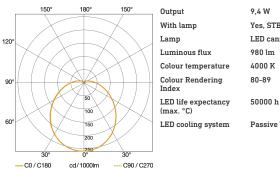


Detection Zone



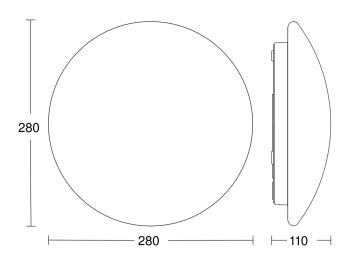
Mögliche Montagehöhe: 2,00 m – 4,00 m Orange: radial und tangential

Light Distribution Curve

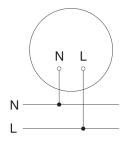


9,4 W
Yes, STEINEL LED system
LED cannot be replaced
980 lm
4000 K
80-89
50000 h
Passive Thermo Control

Dimension Drawing



Slave/wireless master interconnection circuit diagram



Sensor-switched LED indoor light - Professional Line

RS PRO P1 S

EAN 4007841 056032 Article number 056032



Master/master interconnection circuit diagram

